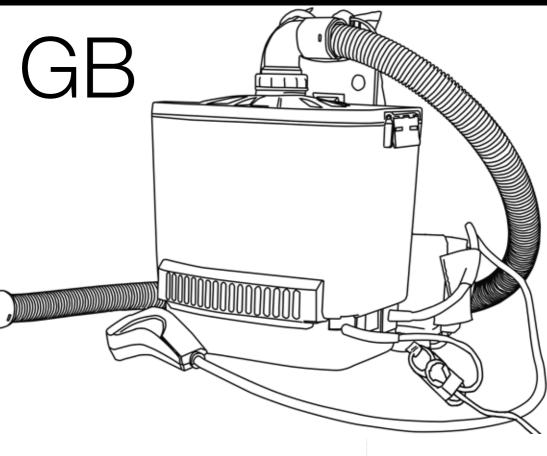
RSV 130-11 RSV 130M-11 RSV 200M-11 RSAV 130MF-11 RSAV 200M-11

RSV 200-11

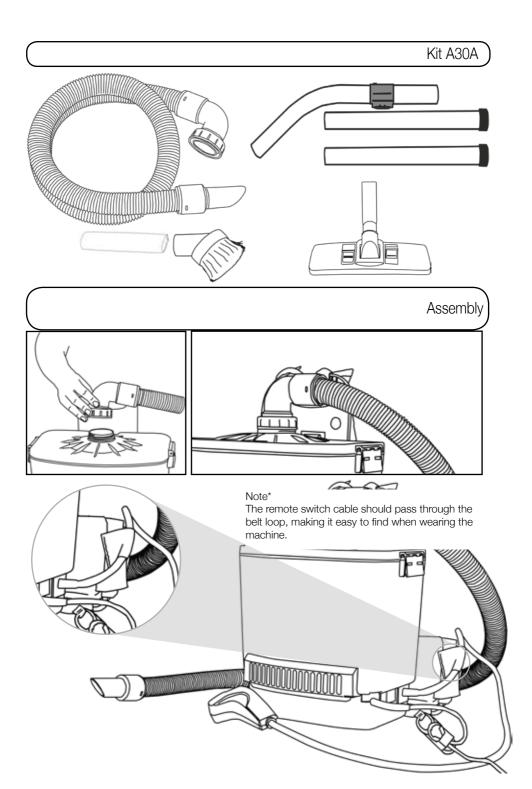


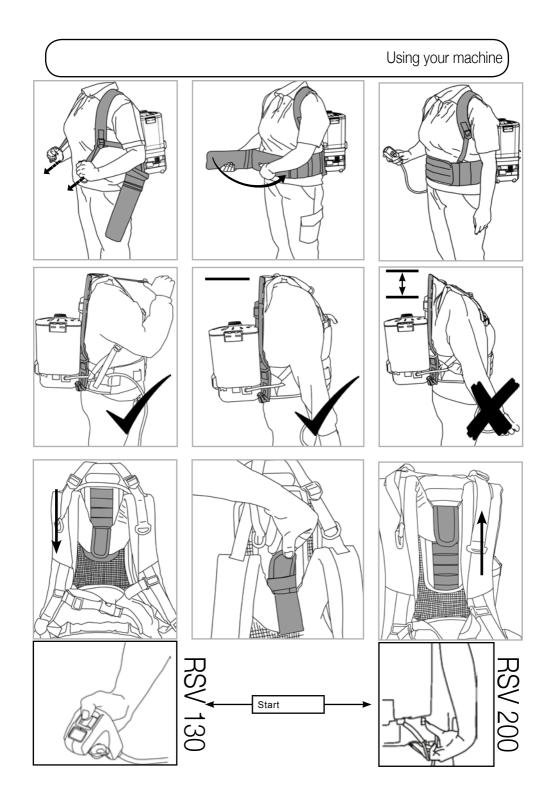
# 960W Kit A30A

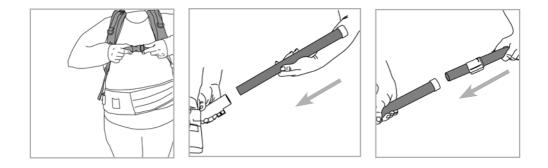




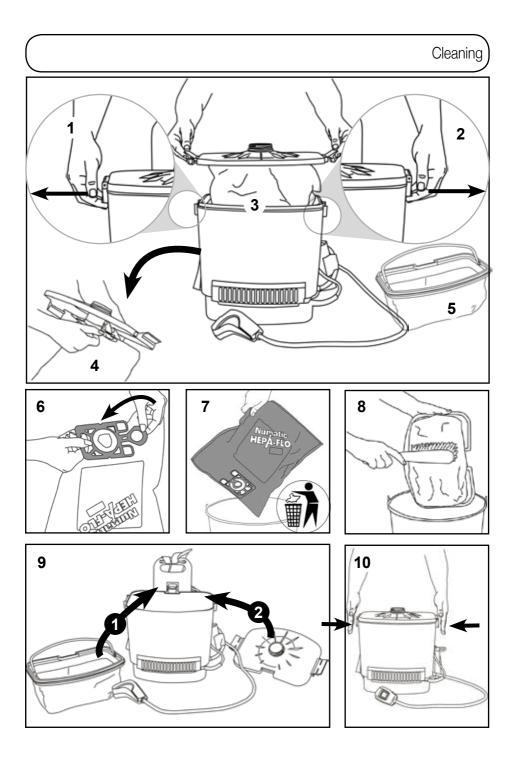
Original Instructions -Warning! Read instructions before using the machine.



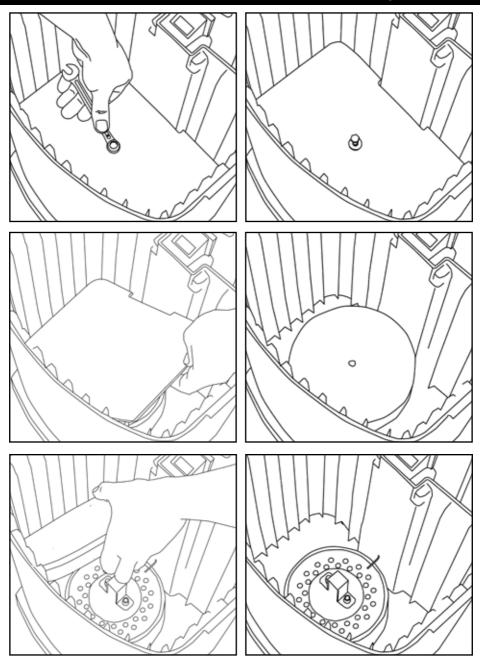




$\square$													Data
1		2			3			4		5		6	
Drum Size		Cleaning Range			Weight (Ready to work)			Sound Pressure		Protection Class		Dimensions	
1 2		2	3		4		5			6			
130 200 200 MF	6 L 9 L 9 L	- 8		8	kg kg kg	67-69 dB (A Uncertainty 0.5 dB		rtainty	Class II		s II	250 x 360 x 440 mm 250 x 360 x 550 mm 250 x 360 x 550 mm	
Voltage 220 - 240V			/		Motor 960W								
		1	2		3			4			5		6
RSAV 130 RSAV 200		6 L 9 L	43.2 m		0		Jr	-69 dB (A) ncertainty 0.5 dB		-	ass II		60 x 440 mm 60 x 550 mm
Voltage 110V Motor 960W 400Hz													
1		2			3			4			5		6
Drum Size		Cleaning Range			Weight (Ready to work)			Sound Pressure		Protection Class		Dimensions	



## RSV 200 MF - HEPA Filter Cartridge Replacement



			Abou	t your machine
Voltage Frequency		Rating La	bel Nu	imatic national. Lt 5
Rated Input Powe	er		CHARD,	ENGLAND, TA20 2GB
Weight (ready to v	vork)		<b>1</b> *** V	• 🔏 🛽
Company Name 8	& Address		2 *** Hz	•
Model			3 *** W	<b>4</b> ** Kg
Machine yr/wk Se	rial number			
WEEE Logo			9 🕘 📖	
Protection Class 2	2 Symbol		<b>1</b>	194709460 🤇 🤅 🐽
CE Mark				
PPE (personal)	protective equipment)	That may be required for	or certain operations.	
		$\Theta$		
Ear Protection	Safety Footwear	Head Protection	Safewty Gloves	
		6		
Eye Protection	Protective Clothing	Dust / Allergens Protection	Hi Viz Jacket	Caution Floor Sign
NOTE: A risk assessi	ment should be conducte	d to determine which PPE s	should be worn.	
Vacuum cleaner, a recycling. (Only for EU Cour	accessories and packa	of vacuum cleaner into h	ctronic Equipment) for environmentally - friendl nousehold waste! Accordin electronic equipment and it	

GB

Vacuum cleaners that are no longer suitable for use must be separately collected and sent for recovery in an environmentally - friendly manner.

Failure to rectify the problem or in the event of a breakdown contact your Numatic dealer or the Numatic Technical helpline +44 (0)1460 269268

#### Dailv

Keep the machine clean, including hoses and tubes. Ensure the bag and filter are fitted. Regularly examine the power cord. Check dust bag frequently. Check filters are clean.

Weekly - as daily and:-

incorporation into national law.

Check for any worn or damaged parts and replace immediately. Do not steam clean or pressure wash.

#### Safety Critical Components

Mains leads:

HO5-VV-F 12.5 x 2 Core x 1.00 mm<sup>2</sup>

#### WARNING!

Read the instruction manual before using the machine.

Operators shall be adequately instructed on the use of their machine.

As with all electrical equipment, care and attention must be exercised at all times during use, in addition to ensuring that routine and preventative maintenance is carried out periodically to ensure safe operation.

Failure to carry out maintenance as necessary, including the replacement of parts to the correct standard could render this equipment unsafe and the manufacturer can accept no responsibility in this respect. Maintenance should only be carried out by a qualified person. This machine is for DRY USE only and must not be stored outside or used in wet conditions. The machine shall be disconnected from the mains by removing the plug from the supply socket during cleaning or maintenance and when replacing parts or converting the machine to another function.

The machine is not to be used by children or persons with reduced physical, sensory or mental capabilities, or lack of experience or knowledge, unless they have been given supervision or instruction.

This appliance is intended to be cleaned and maintained by an adult.

Children being supervised are not to play with the machine.

This machine is not a toy.

#### CAUTION

This machine is not suitable for picking up hazardous or explosive dust.

Contact your local distributor if you require a machine capable of performing these tasks. Ensure that the filtration system fitted to the machine is suitable for the material being collected. This vacuum cleaner is intended for indoor use in the collection of dry materials. This machine should be stored indoors only.

#### NOTES

The primary use for this machine is commercial, for example in hotels, schools, hospitals, factories, shops and offices.

**RSAV:** This machine is intended for commercial dry use, for cleaning onboard aircraft only. This product complies with the requirements of clause 20 of IEC/EN 60335-2-69 Stability and Mechanical Hazards.

This vacuum cleaner is fitted with a thermal protection device. If the vacuum cleaner stops working, remove the plug from the wall before investigating where the fault lies.

If the vacuum cleaner has a blockage, switch off, remove the plug from the socket, inspect the floor tool, tubes and hose for debris. If the floor tool, tubes and hose are clear, replace the dust bag and clean the filter.

The vacuum cleaner should be inspected after use for damage.

Not suitable for the collection of biological hazards, hazardous, or explosive dusts .

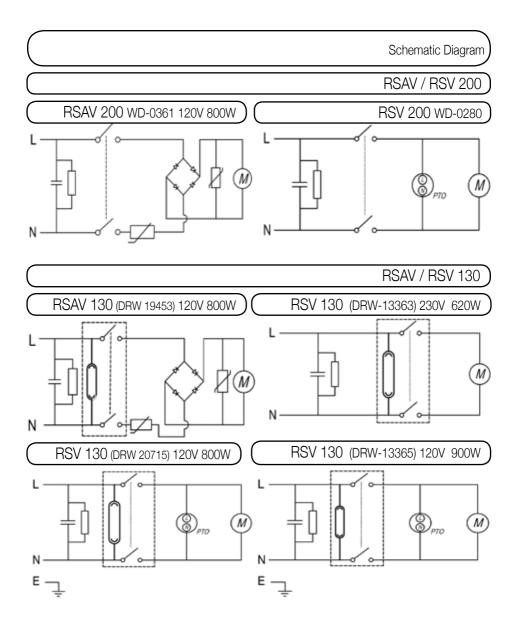
The vacuum cleaner should be stored in a dry place.

DO

- Keep your machine clean including hoses and tubes.
- Change dust bag frequently.
- Keep filters clean.
- Keep diffuser filter (where fitted) clean.
- Use filter bags, they will enhance performance and help keep machine clean.
- Use a Numatic Original filter bag under fine dust conditions.
- Keep hoses and tubes clear.
- Replace any worn or damaged parts immediately.
- Only use the socket outlet on the machine for purposes specified in the instructions.
- Only use the brushes provided with the machine. The use of other brushes may impair safety.
- Regularly examine the power cord. If damage is found such as cracking or ageing the power cord must be replaced by a qualified person.
- Only replace the power cord with the correct Numatic approved replacement part.

DO NOT

- Pull on the cable to unplug the machine from the power supply.
- Use to suck up hot ashes or lighted cigarette ends.
- Use steam cleaners or pressure washers to clean the machine or use in the rain.
- Immerse in water for cleaning.
- Attempt machine maintenance or cleaning unless the power supply plug has been removed from the supply outlet.
- Do not use in wet environments or to collect wet materials.





Numatic International Limited warrant to the original purchaser that its products are free of defects in both material or workmanship for the period shown below:-

Homecare and Cleancare Vacuum cleaners Rotary Floor Machines	
Twintec Auto Scrubber Drver	1 Year
Mopping, Compacts, Combi and Servocare Products Individual Accessories and Spare Parts	. 1 Year
Individual Accessories and Spare Parts	o Months

Note: This warranty expressly excludes consumable parts such as carbon brushes, floor brushes, mops, batteries etc, that are considered replaceable from time to time during the normal working life of the machine.

Using non Numatic dustbags can be detrimental to both machine performance and life and may invalidate the Warranty.

A. The warranty period commences from the date the goods are purchased.

B. All warranty claims must be processed through the Dealer from whom the equipment was purchased. The Dealer will co-operate with the purchaser throughout the warranty claims procedure and will arrange any necessary repairs using genuine Numatic parts.

C. If the original Dealer is no longer able to fulfil his obligations please contact Numatic International Limited with full details of the claim and proof of purchase so that this may be processed without delay.

D. Any warranty claim can only relate to the specific part that is proven to be at fault and for which a replacement will be supplied but cannot be extended to constitute a claim against the complete machine.

E. Numatic International will supply the Dealer with any warranty parts required, subject to the claim being validated, after return of the faulty items in accordance with Numatic International Limited's General Conditions of Sale.

F. Claims will not be accepted if they are the result of fair wear and tear, misuse or abuse of any kind.

G. No replacement will be given unless the appropriate evidence of the validity of the claim has been provided to the satisfaction of Numatic International Limited.

H. Numatic International Limited reserve the right to charge for any unnecessary work carried out as a result of an invalid claim.

 No variation to this warranty may be made or implied by any member of Numatic International Limited or its Dealers unless such variation is in writing and authorised by the Company.



Numatic International Limited. Chard, Somerset, TA20 2GB Telephone: 01460 68600 Fax: 01460 68458 © Numatic International Limited 2017

### **EU DECLARATION** OF CONFORMITY 16 We hereby declare under our sole responsibility that the following equipment fulfils all the relevant provisions of the following EU Directives: Machinery Directive 2006/42/EC EMC Directive 2014/30/EU RoHS Directive 2011/65/EU **Machine Description: Vacuum Cleaner** Type: RSV, RSAV series Manufactured by: Numatic International Limited Relevant standards upon which conformity is declared include: IEC 60335-1: 2010 IEC 60335- 2-2: 2009 IEC 60335-2.69: 2002 +A1 +A2 EN 55014-1 2001 +A1 2001, +A2 2002 EN 55014-2 1997 + A1 2001 (Cat II) EN 50366 2003 + A1 2006 A technical construction file for this equipment is retained at the manufacturer's address under the authorisation of the following signatory: Name:Allyn Boyes Position: Technical Manager Signed: ABMS Date: 20/04/2016 Numatic International Limited. Chard. Somerset. TA20 2GB www.numatic.co.uk

	Replacement parts				
TriTex Filter					
604168	TriTex Filter				
HepaFlo Dust Bags					
604011	130 Drum - HepaFlo Dust Bags (Pack of 10) NVM-1AH				
604015	200 Drum - HepaFlo Dust Bags (Pack of 10) NVM-1CH				
For best performance make sure you use genuine Numatic bags					



Numatic International Limited. Chard, Somerset TA20 2GB ENGLAND Tel.: 01460 68600 www.numatic.co.uk



Numatic International GmbH. Fränkische Straße 15–19 D-30455 Hannover, DEUTSCHLAND Tel.: 05 11 98 42 16 0 **www.numatic.de** 



Numatic International SAS. 13 / 17 rue du Valengelier 77500 CHELLES, FRANCE Tel: 01 64 72 61 61 www.numatic.fr



BeNeLux Distribution, Numatic International BV Postbus 101, 2400 AC Alphen aan den Rijn, NEDERLAND Tel: 0172 467 999 **www.numatic.nl** 



Numatic International (Pty.) Ltd. 16th & Pharmaceutical Roads, Midrand, Gauteng, SOUTH AFRICA 1685 Tel: 0861 686 284 www.numatic.co.za



Numatic International Schweiz AG. Sihlbruggstrasse 142, 6340 Baar. SCHWEIZ Tel: 0041 (0) 41 76 80 76 - 0 www.numatic.ch



Numatic International ULDA, Rua da Boa Viagem, 177 4470 - 210 Moreira Maia PORTUGAL Tel: +351 220 047 700 www.numatic.pt

Specification subject to change without prior notice www.numatic.co.uk © Numatic International Limited